AXIMAT 100 HINGES



(80,000 cycles)
> Large opening angle from 180° to 250° provided by external pivot point (axle)

> LGA tested project quality in compliance with DIN EN 15570 test level 3

- > Almost no loss of space inside the cabinet due to the flat design
- > Door installation with slide on system
- > Cup for screw fixing or press fitting, hinge arm fixing into 32 mm series drilled holes
- > 2 dimensional adjustment facilities for alignment of the gap pattern
- > Cabinet construction or continuous construction possible
- > With integrated automatic closing spring
- > Side panel mounting
- Nickel-plated zinc alloy

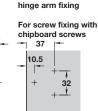
11.5

11.5

Drilling pattern for cup fixing

For screw fixing





For screw fixing with Euro screws

32

ŧ

- 5 x 10

- 37 ·

10.5

Drilling pattern for

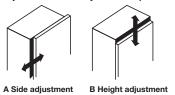
For press fitting

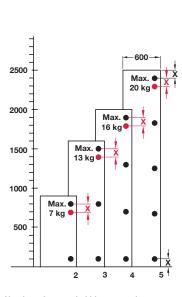


Drilling pattern 48/6

Adjustment facilities

The two adjustment facilities allow correcting processing and installation deviations. Side and height adjustments are factory set to zero position





Number of concealed hinges per door

The values in the diagram are sample measurements for doors up to 600 mm wide. Please inquire for doors wider than 600 mm

With doors under 400 mm wide the minimum gap must be determined by trial mounting The door's width should not exceed its height

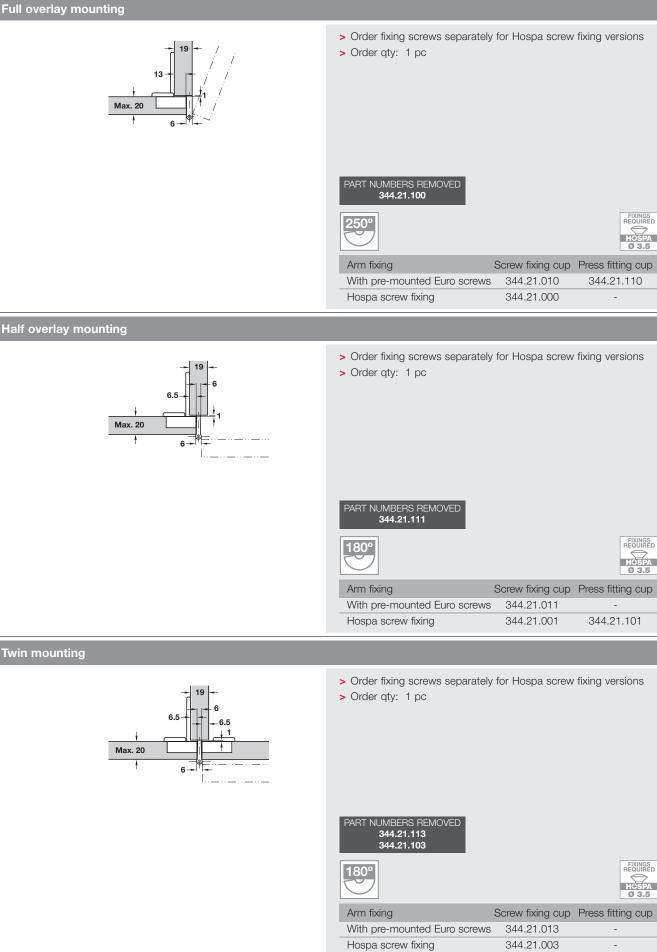
The distance between hinges of doors with two hinges must be at least as long as the door is wide, if possible even longer

In case of heavy loads and high leverage force, an additional hinge mounted approx. 100 mm (dim. X) below the top hinge is recommended









FURNITURE HINGES / 441

PAGE AMENDED 02.11.16/2